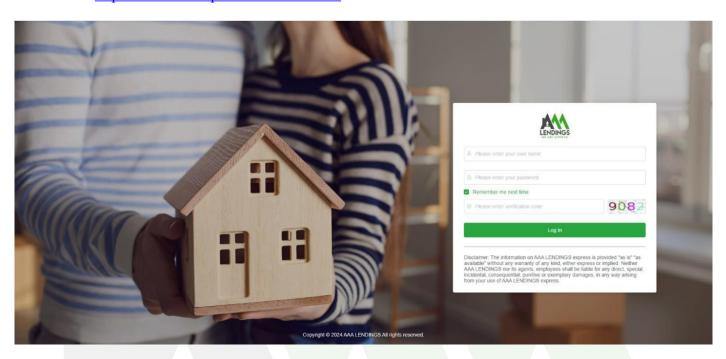


#### 1 (877) 789-8816 | NMLS #295075

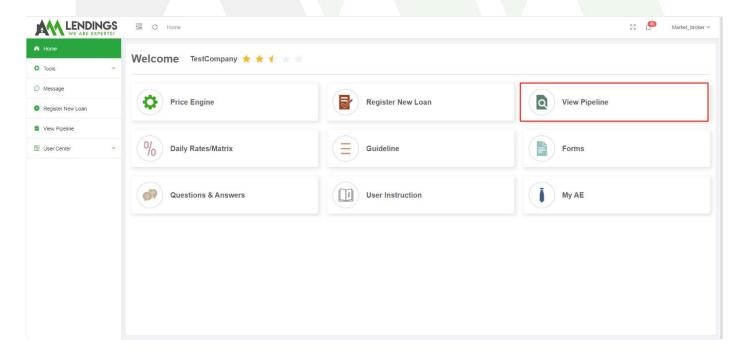
## How to Lock Rate via TPO Portal

### Step 1. Log In to Your Account

TPO Portal: <a href="https://main.aaacapitalinvestment.com">https://main.aaacapitalinvestment.com</a>



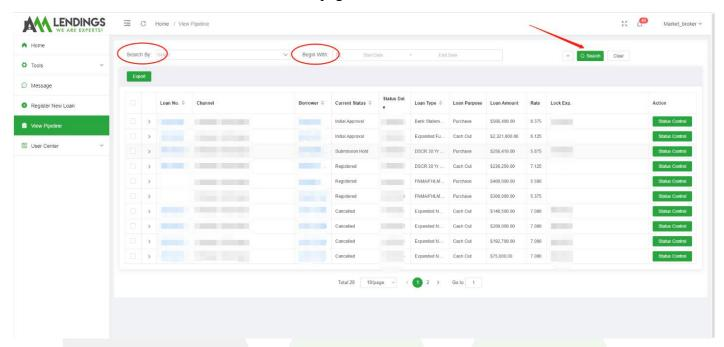
Step 2. Click "View Pipeline"



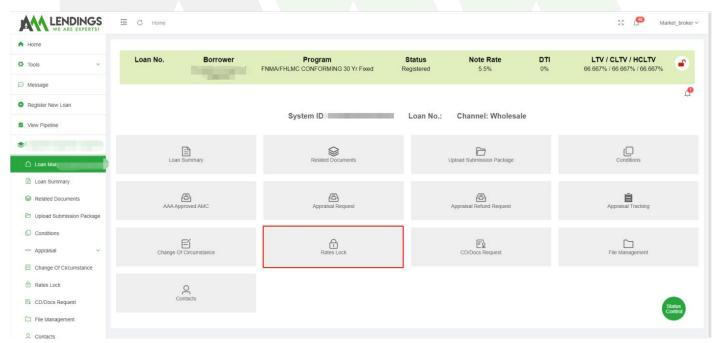


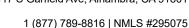
#### Step 3. Locate Loan Case Files

Search for the subject file using criteria such as Loan No., Borrower, or Subject Address, then click on the file to access the detailed loan case information page.



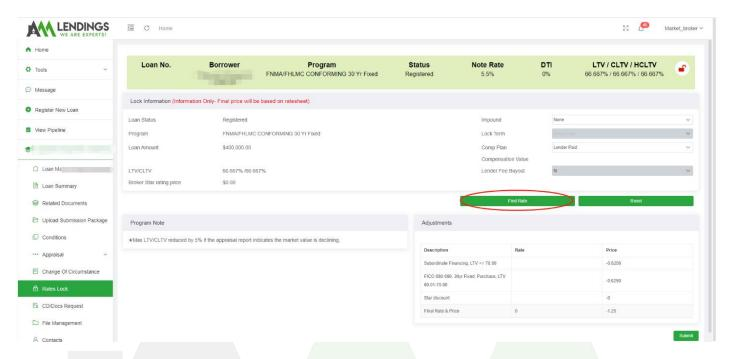
Step 4. Select the "Rates Lock" button from the Navigation Bar



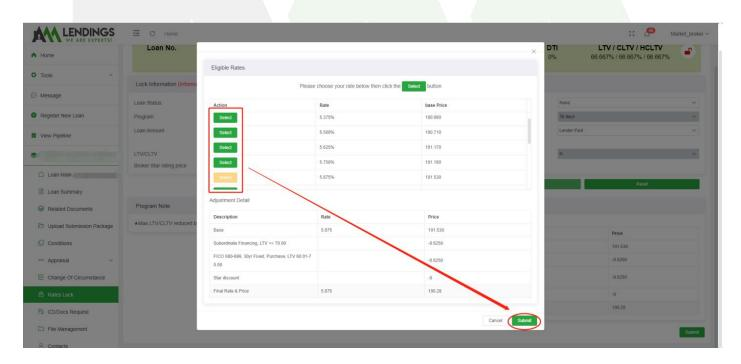




#### Step 5. Select the "Impound" and "Comp Plan" then click "Find Rate" button

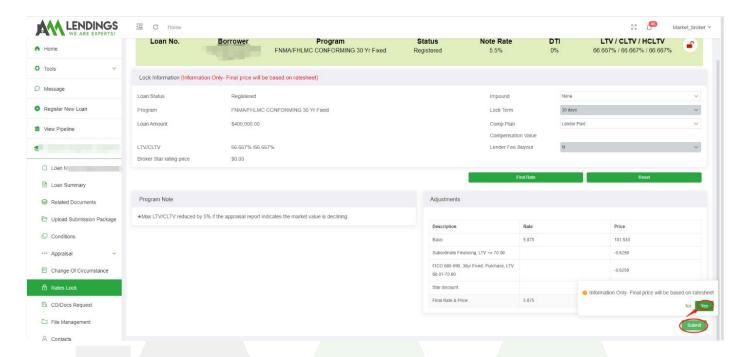


### Step 6. Click the "Select" button to choose the rate you want to lock, then click the "Submit" button.





#### Step 7. Click "Submit" button to confirm lock



# Step 8. Congratulations! The file has been locked now, click the "Print" to generate the lock confirmation

